Animal Adaptations Science File Folder Came

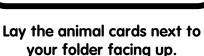
Teacher's Directions:


- 1. Print out the student instructions and glue them onto the front of a file folder.
- 2. Print out the game board pages. Trim the pages on the dashed lines. Glue them onto the inside of the folder. Be sure to align them in the folder's center.
- 3. Print out and cut apart the game pieces and answer key. Place them in a resealable plastic bag and staple the bag to the back of the folder.
- 4. Place the assembled folder game in a center for students to enjoy!




Animal Adaptations Science File Folder Came



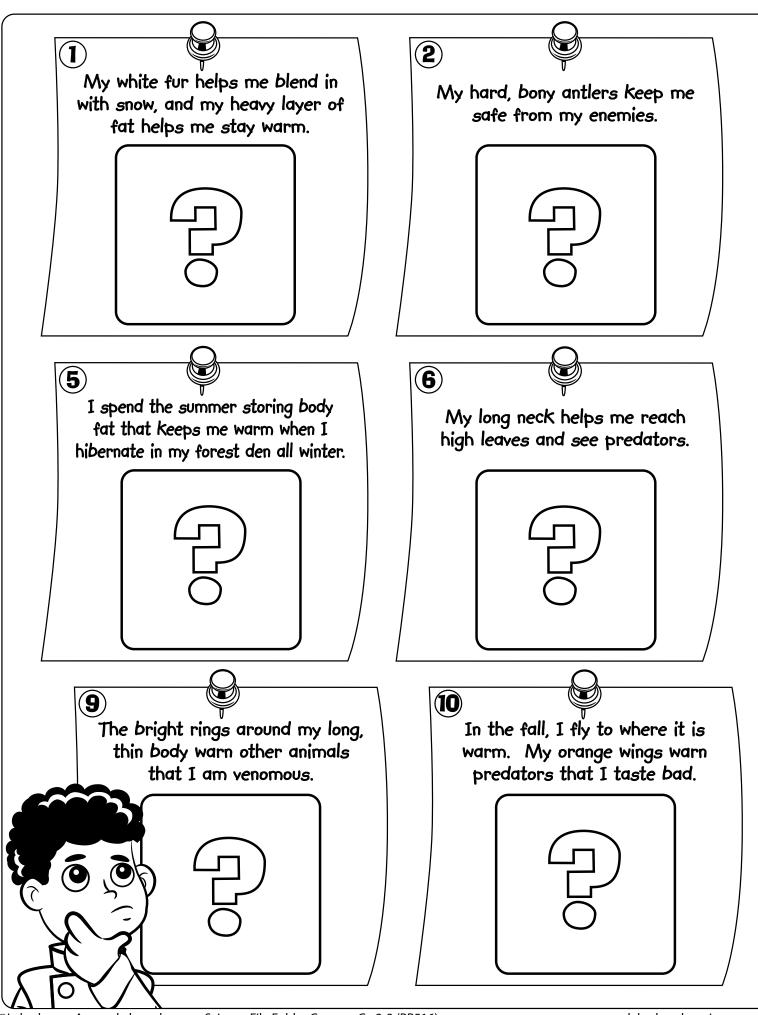


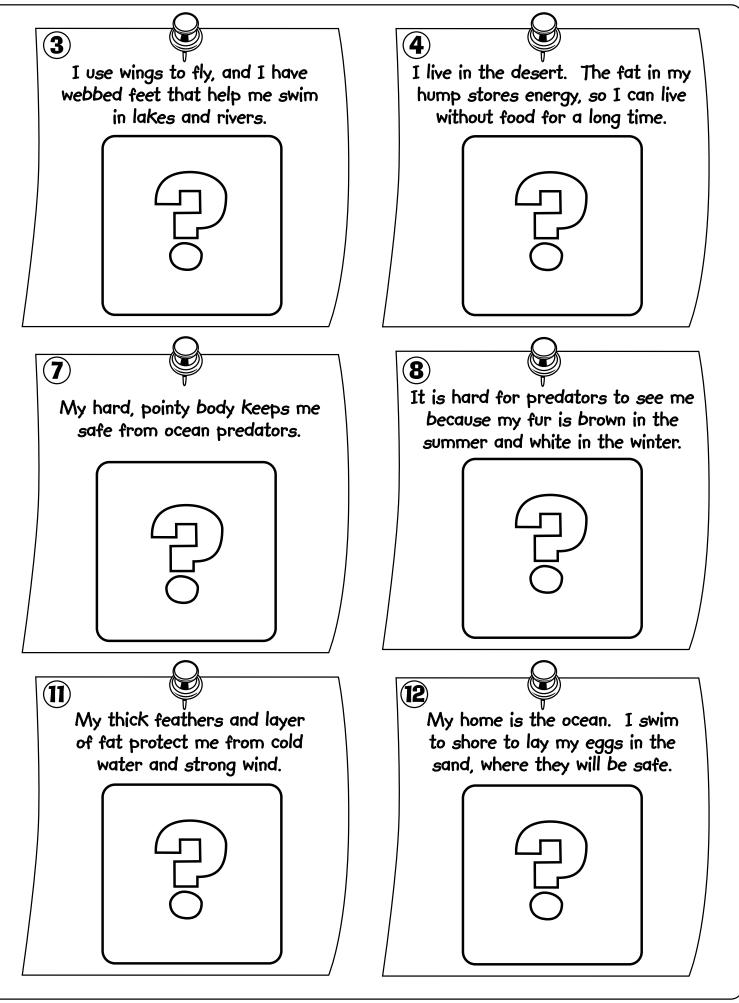



Read each clue on the folder. Find the animal card the clue is describing and place it on the question mark.



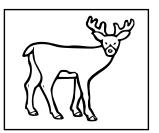
When you finish, check your work with the answer card.



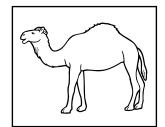




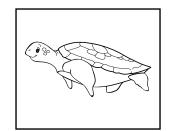
polar bear



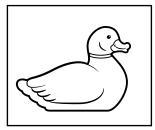
deer



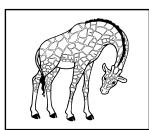
camel




sea turtle




mallard duck




giraffe




coral snake



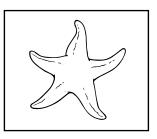
monarch butterfly




brown bear



penguin



sea star



snowshoe hare

Animal Adaptations

Answers

- I. polar bear
- 7. sea star
- 2. deer
- 8. snowshoe hare
- 3. mallard duck
- 9. coral snake
- 4. camel
- 10. monarch butterfly
- 5. brown bear
- II. penguin
- 6. giraffe
- 12. sea turtle