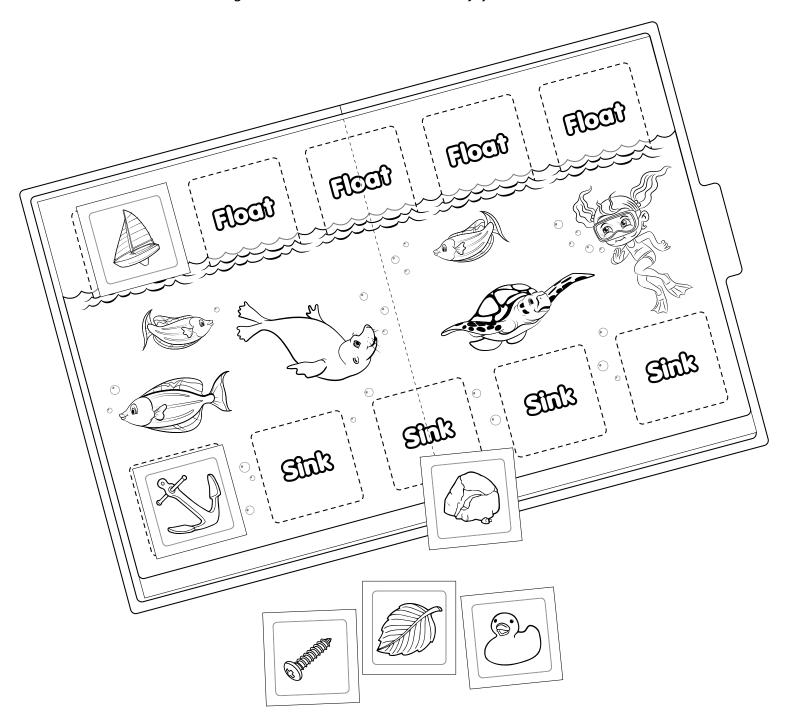
## Sink or Float? File Folder Came

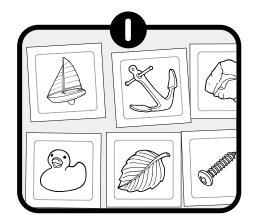
## **Directions:**

- 1. Print out the student instructions and glue them onto the front of a file folder.
- 2. Print out the game mat pages. Trim the pages on the dashed lines. Glue them onto the inside of the folder. Be sure to align them in the folder's center.
- 3. Print out and cut apart the tiles and answer card. Place them in a resealable plastic bag and staple the bag to the back of the folder.
- 4. Place the assembled folder game in a center for students to enjoy!




©Lakeshore www.lakeshorelearning.com

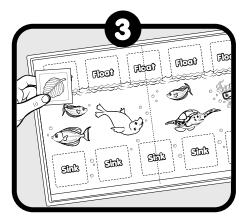
## Sink or Float?



Set out the tiles with the pictures facing up.



Choose a tile. Does it show something that sinks or something that floats?



Place the tile in a matching space. When all the tiles are sorted, use the answer card to check your answers.

©Lakeshore A sample based on our Science File Folder Games - K-Gr.1 (FF512)

www.lakeshorelearning.com

## **Answer Card**

